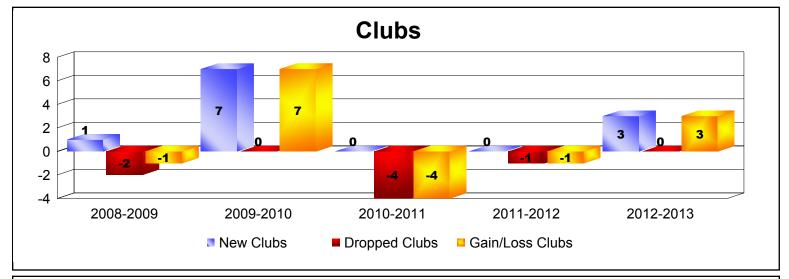
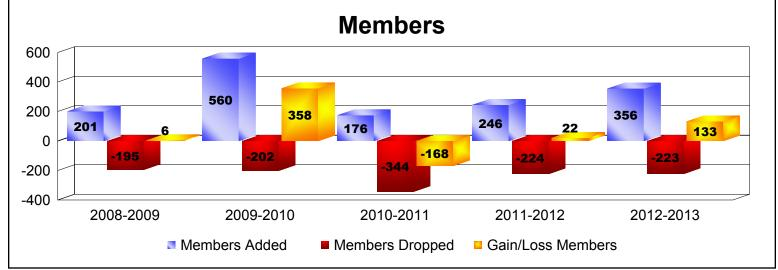
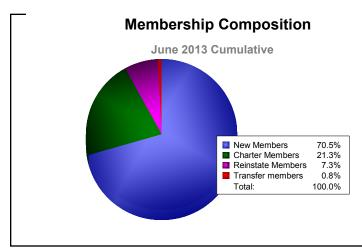
District LB 3

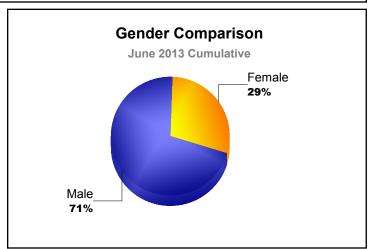
As of June 2013 Cumulative

Year	New Clubs	Dropped Clubs	Gain/ Loss Clubs	New Members	Charter Members	Reinstate Members	Transfer Members	Total Member Added	Total Members Dropped	Gain/ Loss Members
2008-2009	1	-2	-1	150	30	19	2	201	-195	6
2009-2010	7	0	7	346	201	8	5	560	-202	358
2010-2011	0	-4	-4	157	1	10	8	176	-344	-168
2011-2012	0	-1	-1	217	0	15	14	246	-224	22
2012-2013	3	0	3	251	76	26	3	356	-223	133
Average	2	-1	1	224	62	16	6	308	-238	70









MBR0065 Page 1 of 1 9/12/2013 11:21:47AM